

Agenda

☐ Introductory Remarks and Project Overview

Frank Mendoza, New Terminal One

Upcoming Bid Packages in the next 30, 60, 90-Days

Jerry Herold, AECOM Tishman

☐ Prequalification Refresher

Lauren Munro, AECOM Tishman

□ Questions & Answers







Our World-Class Team







Project Update

- On September 8th, The New Terminal One, the largest terminal at JFK International Airport, broke ground and represents an integral part of the overall redevelopment program now underway.
- The reimagined terminal will have state-of-the-art technology, best sustainability practices, public art, local concessions, and revamped roadways to create a transformative and positive world-class passenger experience.
- The construction is in phases, with the arrivals and departures hall and 14 new gates set to open in 2026, just in time for the NY/NJ FIFA World Cup.
- Our extensive partnerships with the community and labor will drive historically high MWBE participation goals and diversity and deliver jobs, intentional social impact, and real economic opportunities for Southeast Queens and the surrounding communities for generations to come.















Construction Progress to Date

Q3 2022
Ground
Breaking


2026
Phase A opens

2028
Phase B1 opens

2029
Phase B2 opens

- Demolition of the Green Garage, the first key construction activity, was led by two local firms
- The Airtrain shutdown of T1 and T2 Stations started on September 26, and successfully concluded on November 18
- The project continues on-time and on budget









The New Terminal One Impact





Diversity Goals

- 30% M/WBE goal across all phases and disciplines of the project
 - o 20% MBE
 - o 10% WBE
- 3% Service-Disabled Veteran owned Business (SDVOB) goal across all phases and disciplines of the project
- Contractor Workforce hiring goals for minorities and women:
 - 40% for laborer
 - 30% for other trades
 - o 7% for women
- Prioritization of local firms starting with Southeast Queens and Western Nassau, followed by the Borough of Queens and the New York and New Jersey Port Districts



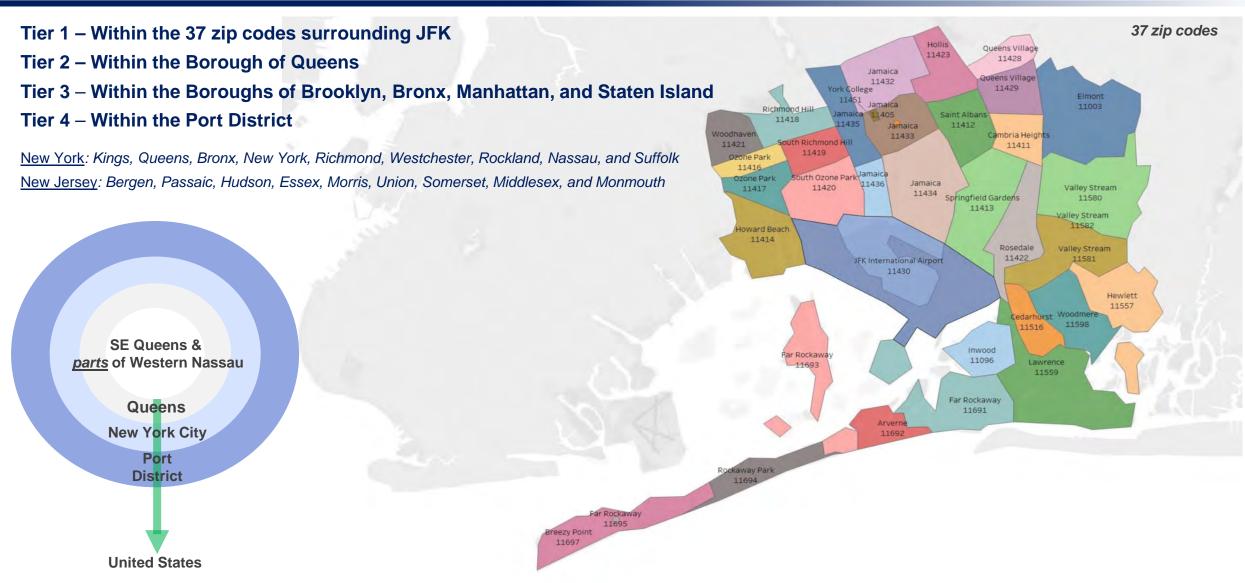








Defining Local for Contracting and Hiring

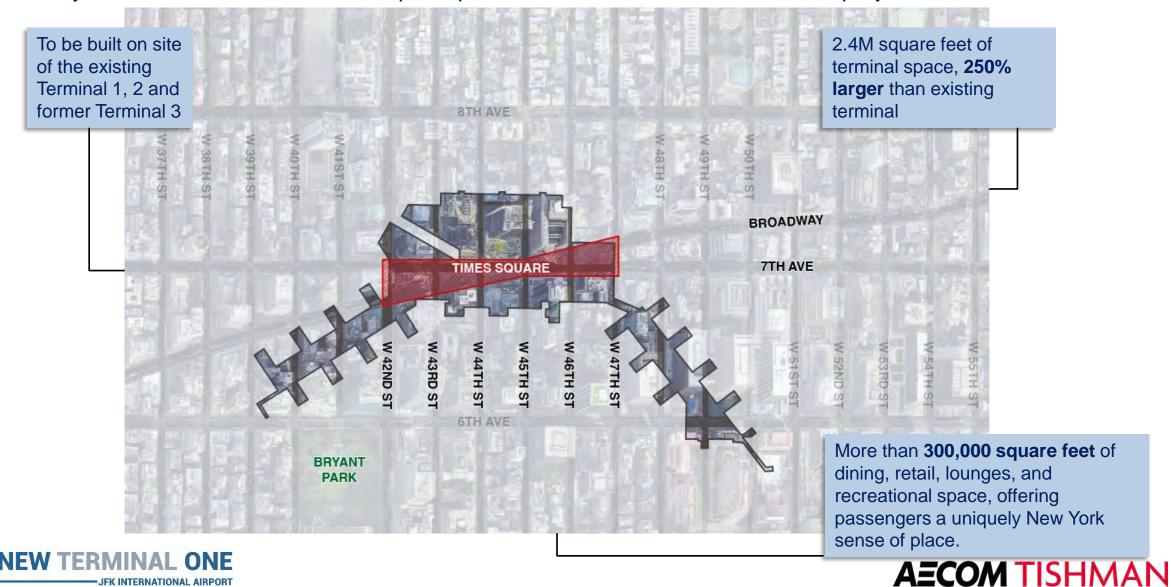




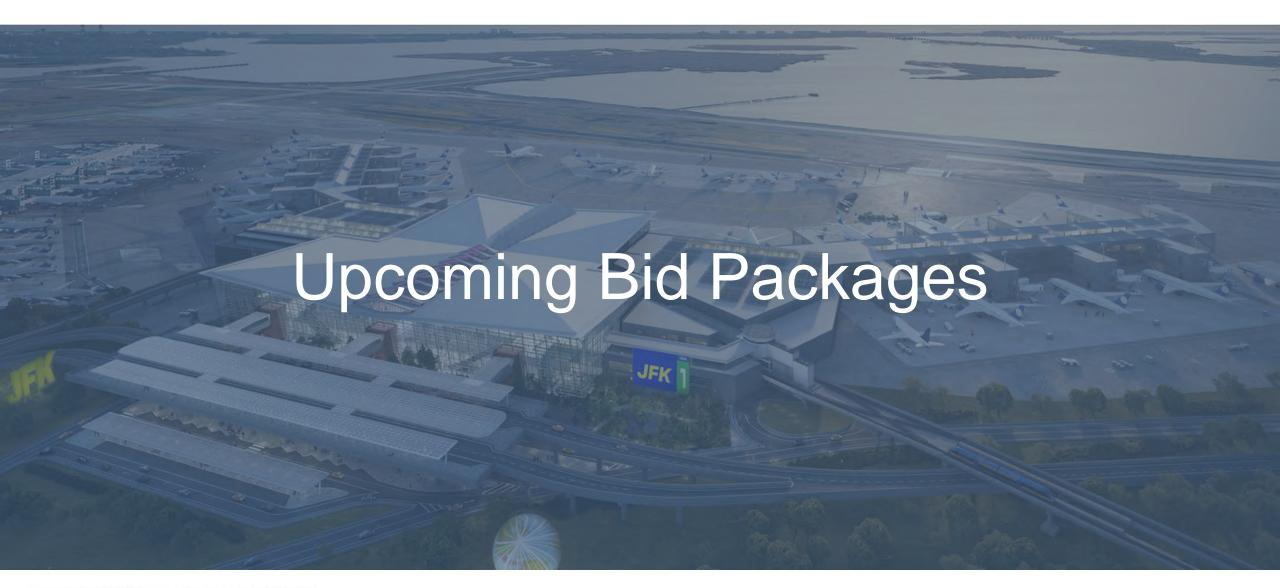


Project Scale and Phasing

This overlay of the terminal over Times Square provides a sense of the scale of the project.



New Terminal One Procurement





Design Builder Procurement Opportunities

30, **60**, **90**-Day Forecast

- Temporary Protection
- Ornamental Metals & Glass
- Stone & Tile
- Exterior Carpentry
- Spray on Fireproofing

January 2023

- Telecom Install
- Roadway Canopies
- Flooring
- Millwork
- Painting & Coatings
- Security Install
- Wi-Fi, DAS Cellular, Public Safety/Mobil Radio
- Low Voltage Radio, DAS Parts & Smarts

February 2023

- OH & Specialty Doors
- Landscaping
- Public Address
- Landscaping
- Dock Guidance, Ramp Signage, etc.

March 2023





Completing the Prequalification Process





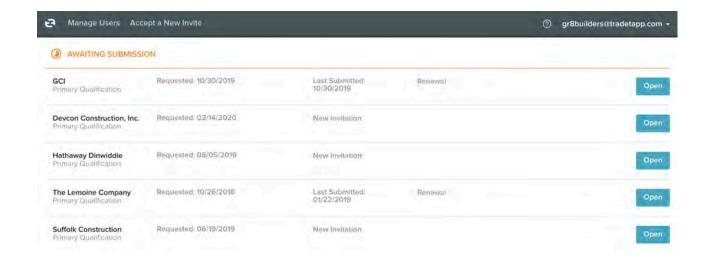
What is TradeTapp?

Web-based Vendor Prequalification

TradeTapp delivers a modern technology platform to the subcontractor prequalification process.

Why use TradeTapp as a subcontractor?

- No redundancies: submit any application and automatically create a stored qualification to use for any GC in the network.
- Confidential & secure: TradeTapp's secure
 platform safely protects the transmittal of your
 sensitive documents unlike email or fax.
- Increased visibility: By signing up to TradeTapp, you are joining the largest builder's network in Construction. This means your company can be found for more projects.





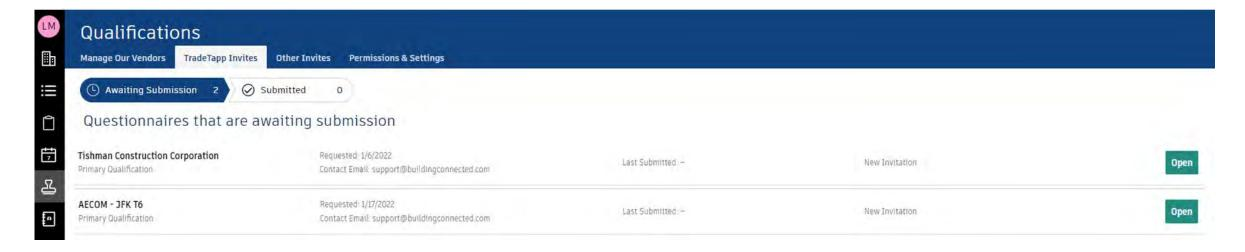


Difference between *Tishman Construction Corporation* and *AECOM JFK T6* Prequalification

No redundancies: submit any application and automatically create a stored qualification to use for any GC in the network.

PLEASE NOTE:

- You will need to fill out one for Tishman Construction (JFK T1) and;
- You will need to fill out one for AECOM- JFK T6 (Hunt).







When receiving an Invitation to Prequalify

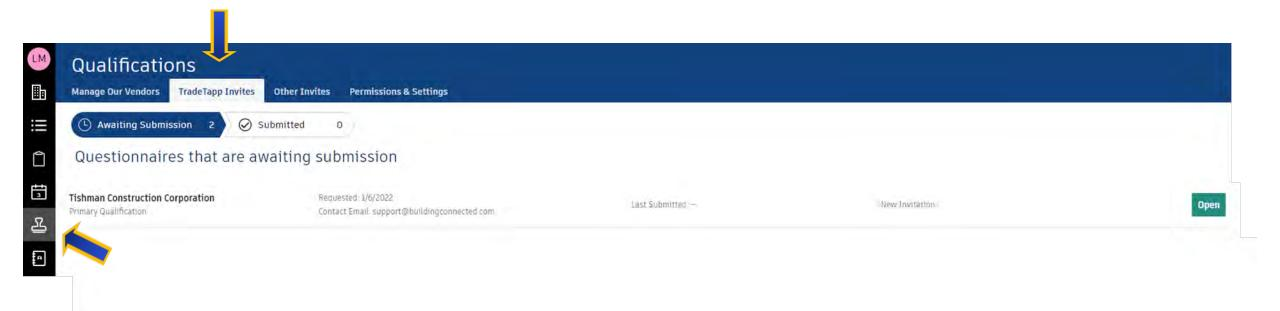
- 1. Invited by the Tishman Team
 - 2. Self-invited by Public Link





If you have an existing account...

• If you are already logged in to your BuildingConnected account, you'll be immediately directed to the "TradeTapp Invites" tab.

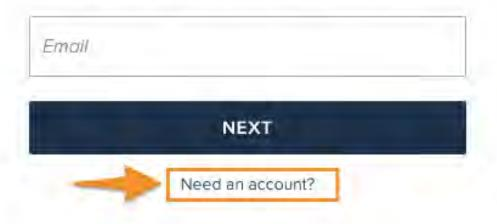








Sign in to your BuildingConnected account



If you do not have an existing TradeTapp account...

- If you are new to BuildingConnected, you will be prompted to create an account before viewing the qualification questionnaire.
- Click on "Need an Account?" to begin the account creation process.
- Note: you do not need a paid subscription to join BuildingConnected or access your qualification applications.





If you did not receive your TradeTapp invitation email...

If you know that you have been invited to qualify with <u>Tishman Construction</u> <u>Corporation</u> through TradeTapp but are not receiving the invitation email, there are several things we suggest you do:

- 1. Check spam & junk mail folders;
- Allow emails from @tradetapp.com (have your IT team whitelist the email domain);
- 3. Email AECOM Tishman directly to request that they resend your invitation.








Public Link To Qualify

- The public link to qualify is on <u>https://www.anewjfk.com/projects/the</u> <u>-new-terminal-one/</u> for subcontractors to self-invite and complete the questionnaire.
- Questions? Reach out to support@buildingconnected.com.







Contractor Prequalification





First time users, create a Building Connected account.

Returning users, make sure you are logged in before clicking Prequalify.





Open the "Qualifications" tab (rubber stamp symbol)

Navigate to the *Awaiting Submission* section and locate the questionnaire for: "Tishman Construction Corporation"

STEP 3



If you have any questions, email us at info@oneifk.com

RESOURCES

For your reference, find session recordings and copies of past presentations with information regarding how to complete the prequalification application.

- 1. January 11, 2022 "Understanding the Prequalification Process"
- March 8, 2022 "New Terminal One Insurance Requirements"
- 3. May 10, 2022 "Preparing your Health and Safety Plan (HASP)"
- 4. June 14, 2022 "Completing the Prequalification Application"

** Note that AECOM is involved in more than one project at JFK Airport. There is a separate prequalification per development team.

If you are interested in being considered for both projects, do not start the applications simultaneously.

Complete 1 first, then start the 2nd, to facilitate the seamless transition of information from one application to the next.



How to begin filling out the Prequalification Questionnaire





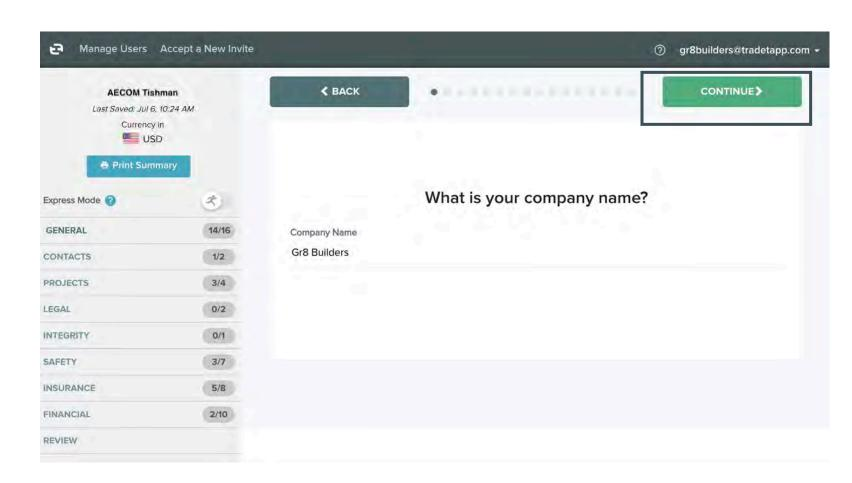


- Your main TradeTapp portal will include all of your pending submissions and all of your completed questionnaires.
- Navigate to the "Awaiting Submission" section and locate the request from AECOM Tishman.
- Click "Open" to begin filling out the questionnaire.





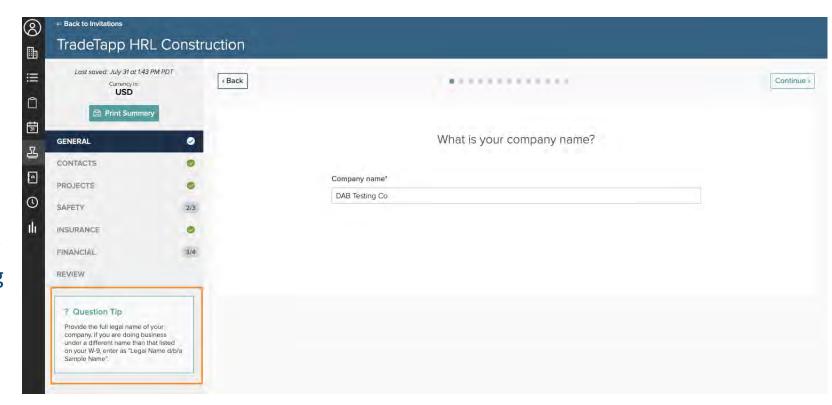
- Provide a response to each question and navigate through the questionnaire by using the "continue" button at the top.
- You can leverage the "back" button to go back to a previous question.







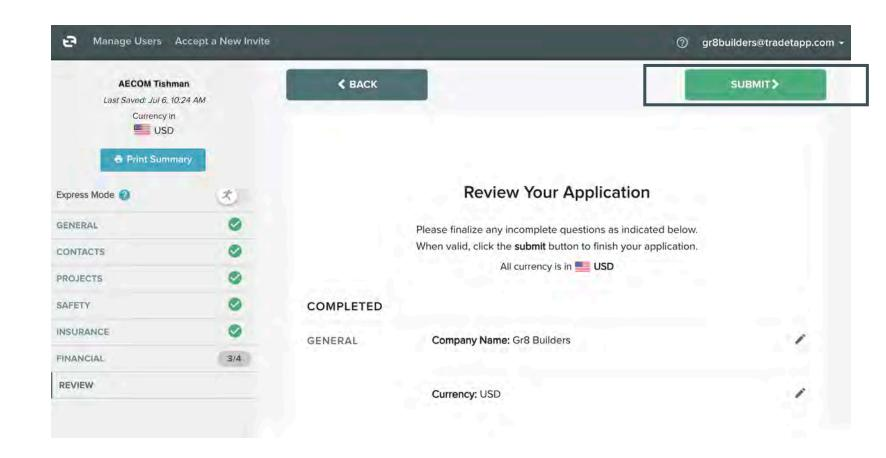
- If you are unsure what a question means or how to answer it, there are "Question Tips" which are located below the menu on the left-hand side of your questionnaire.
- If you have further question about your questionnaire, we recommend reaching out to: lnfo@onejfk.com.







- Once the questionnaire has been completed, you will have the chance to review the application before submitting.
- If all of the information looks correct, click "submit" to finalize the submission.







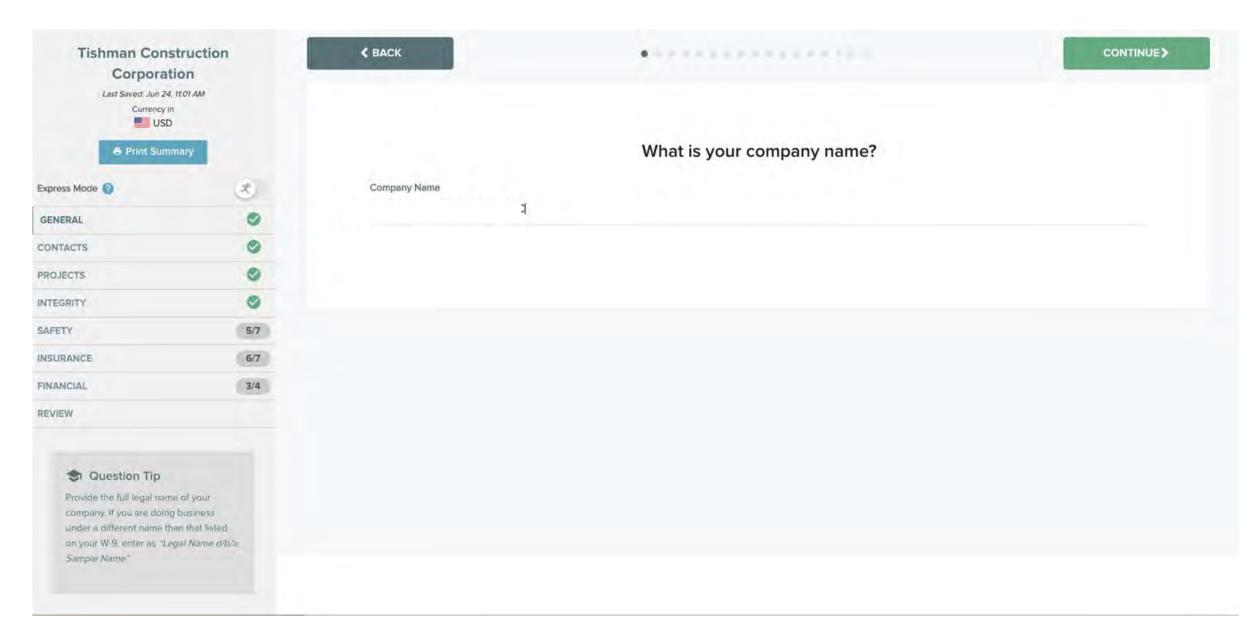
Tishman TradeTapp Questionnaire:

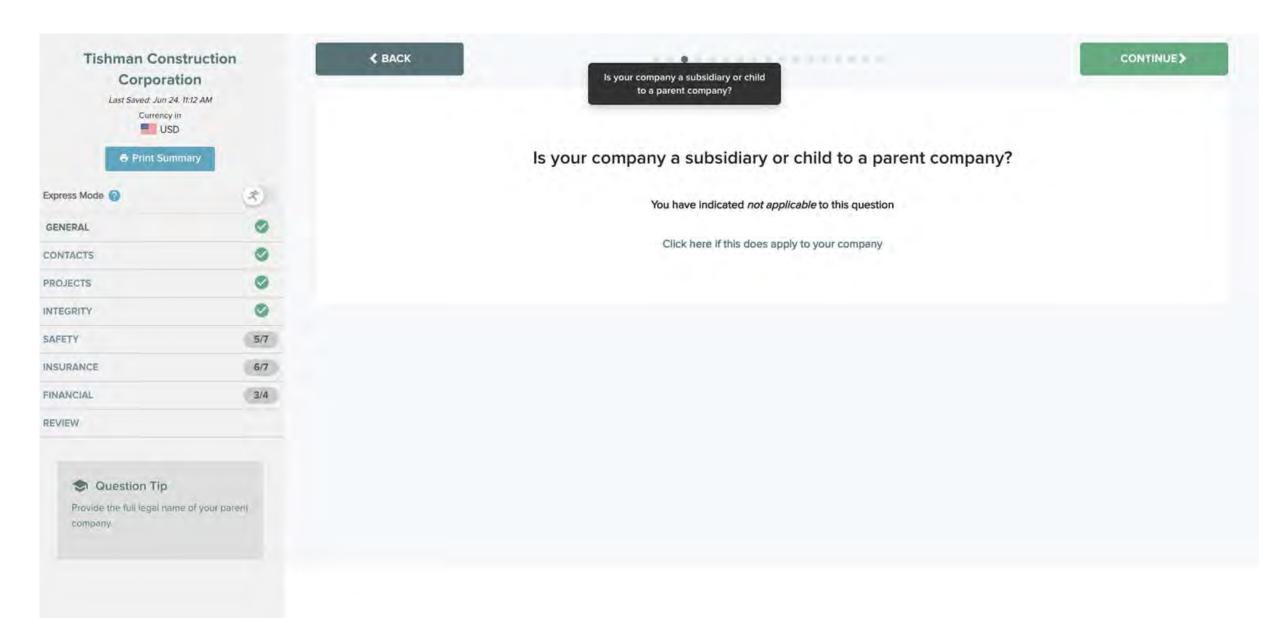
Primary Questionnaire
Supplier/Consultant Questionnaire





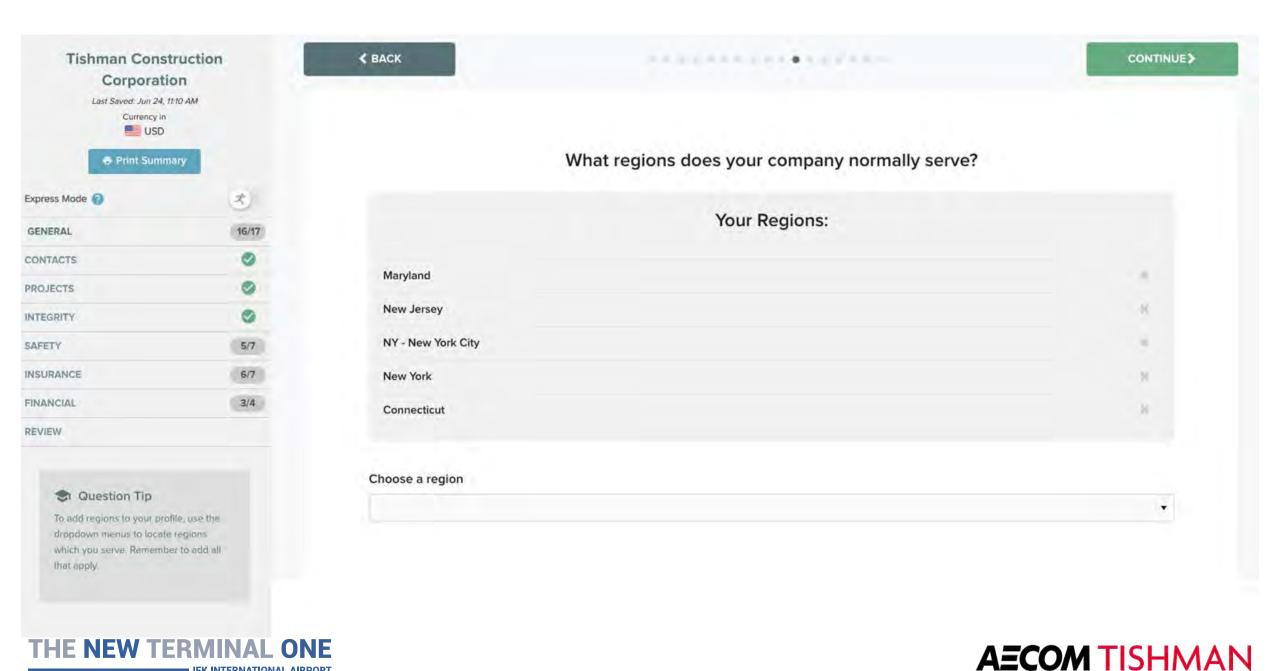
General



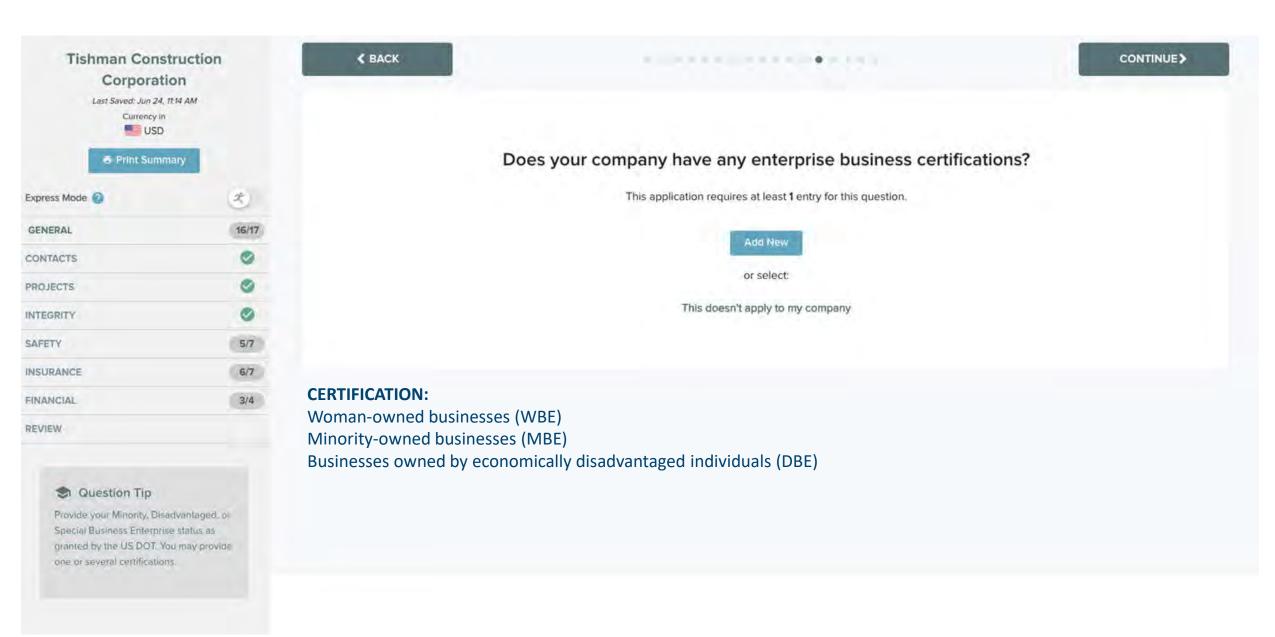






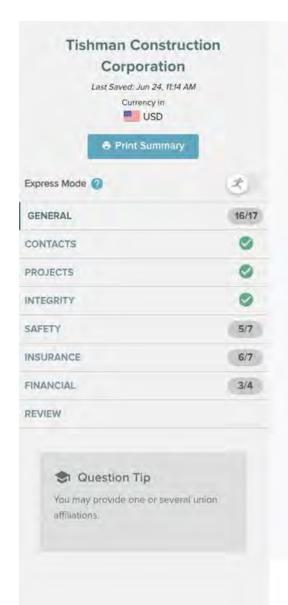


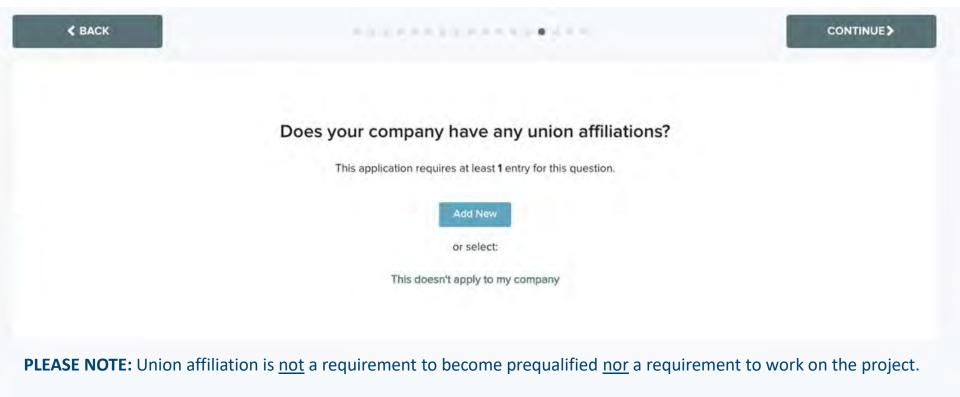
JFK INTERNATIONAL AIRPORT





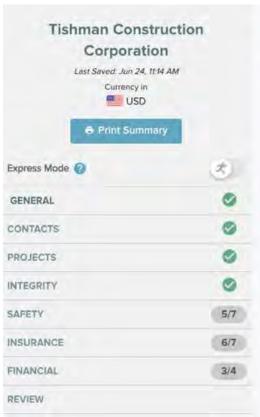


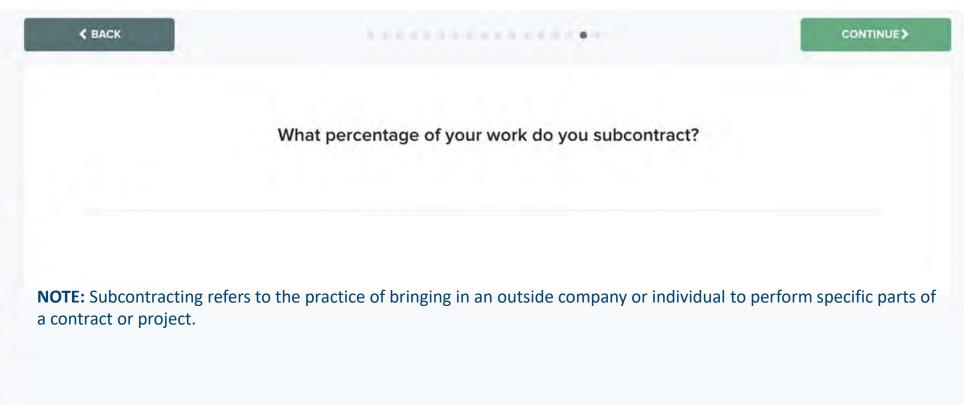










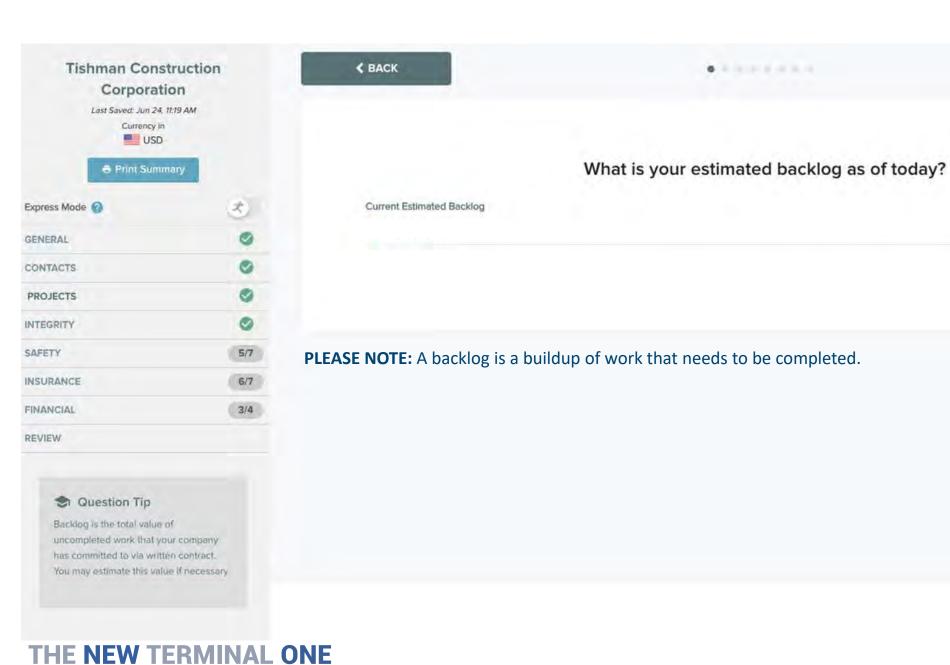






Projects

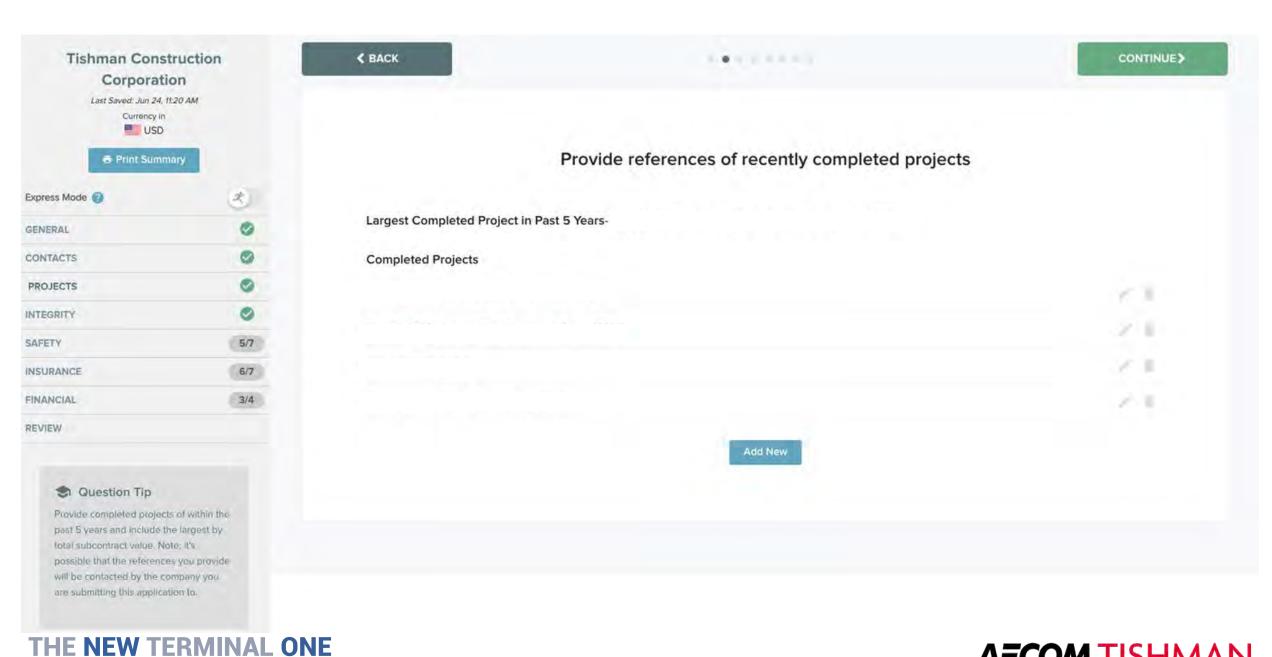




JFK INTERNATIONAL AIRPORT

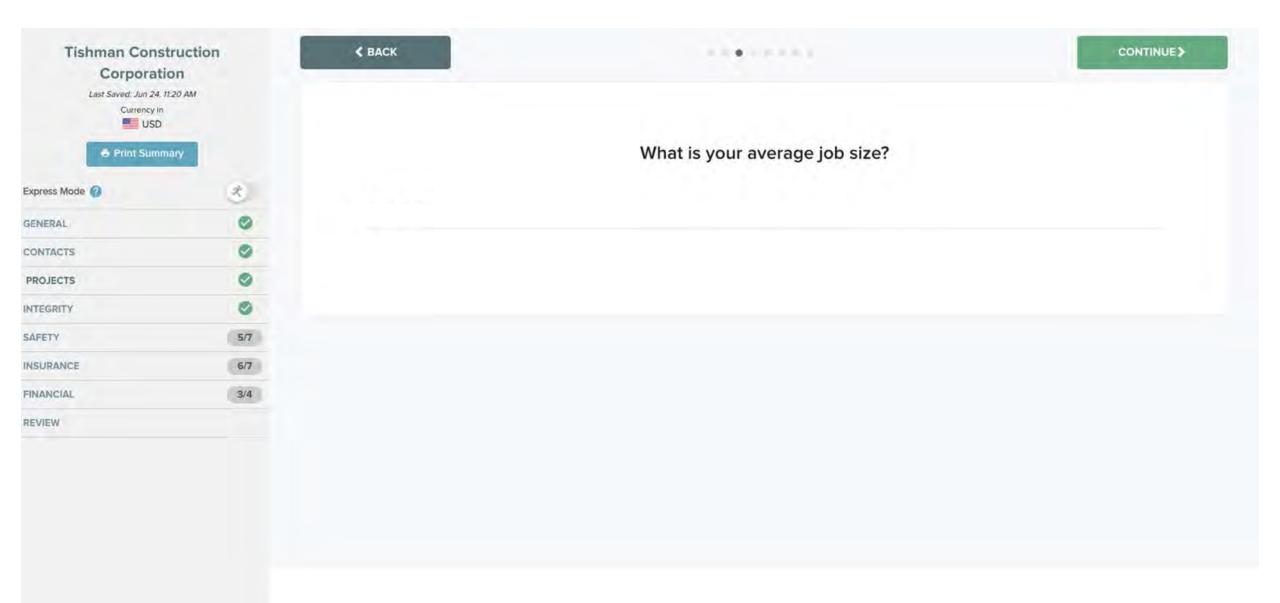


CONTINUE>



JFK INTERNATIONAL AIRPORT

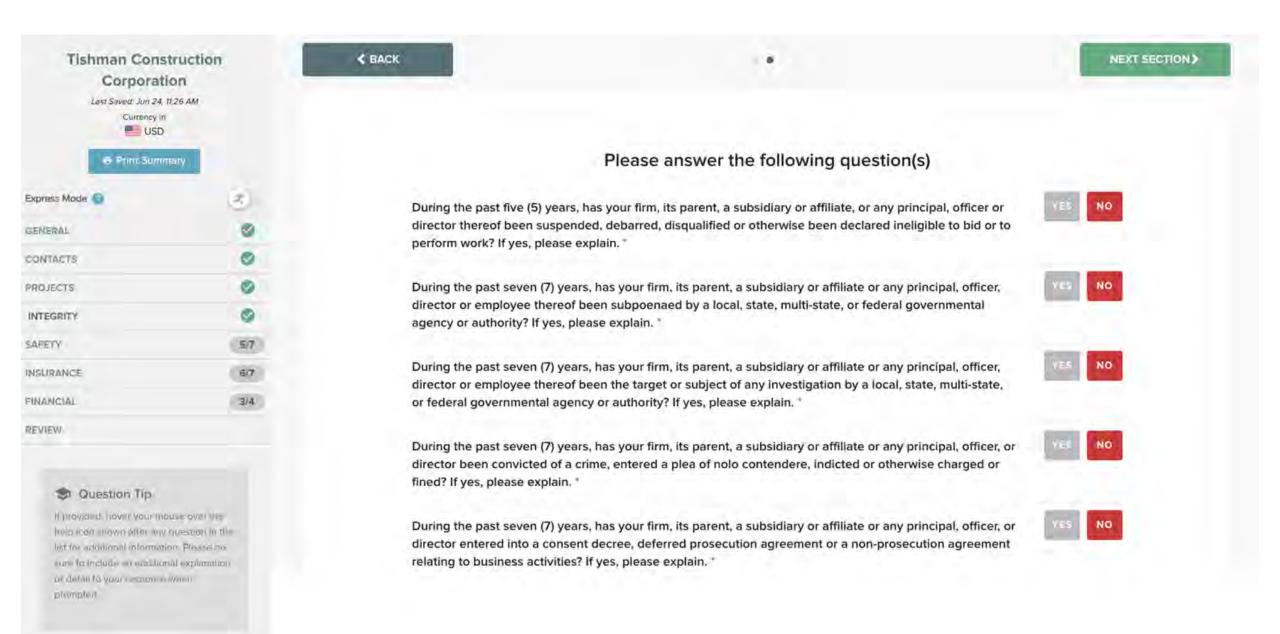
AECOM TISHMAN







Integrity

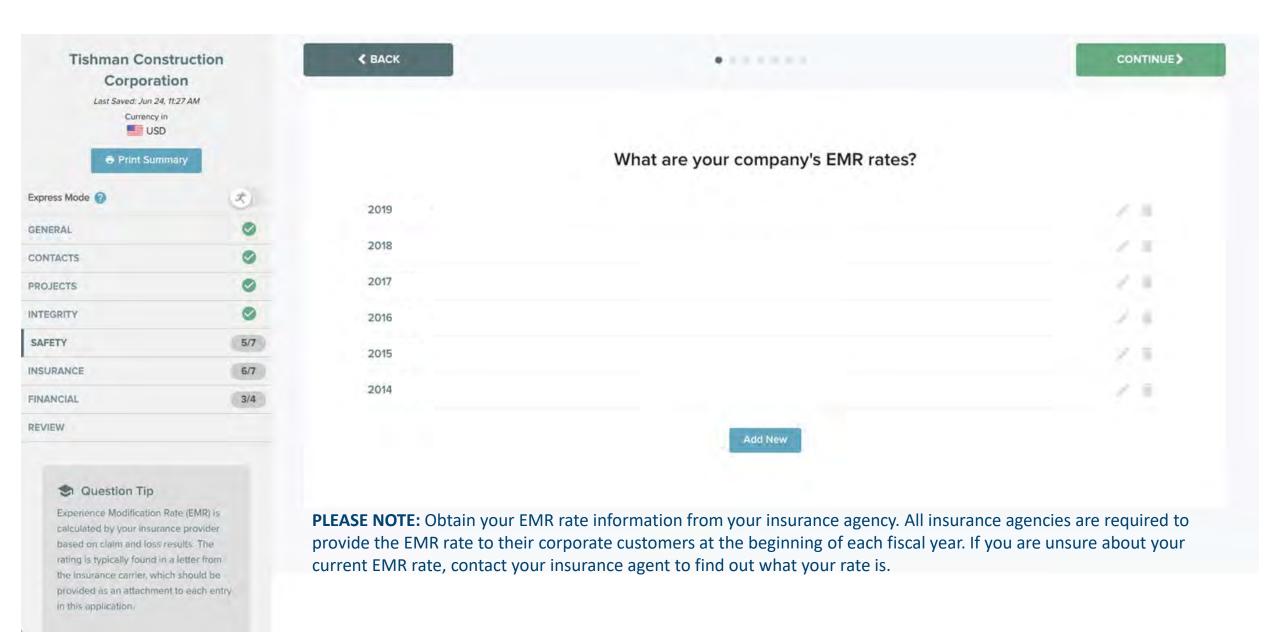


THE **NEW** TERMINAL

JFK INTERNATIONAL AIRPORT

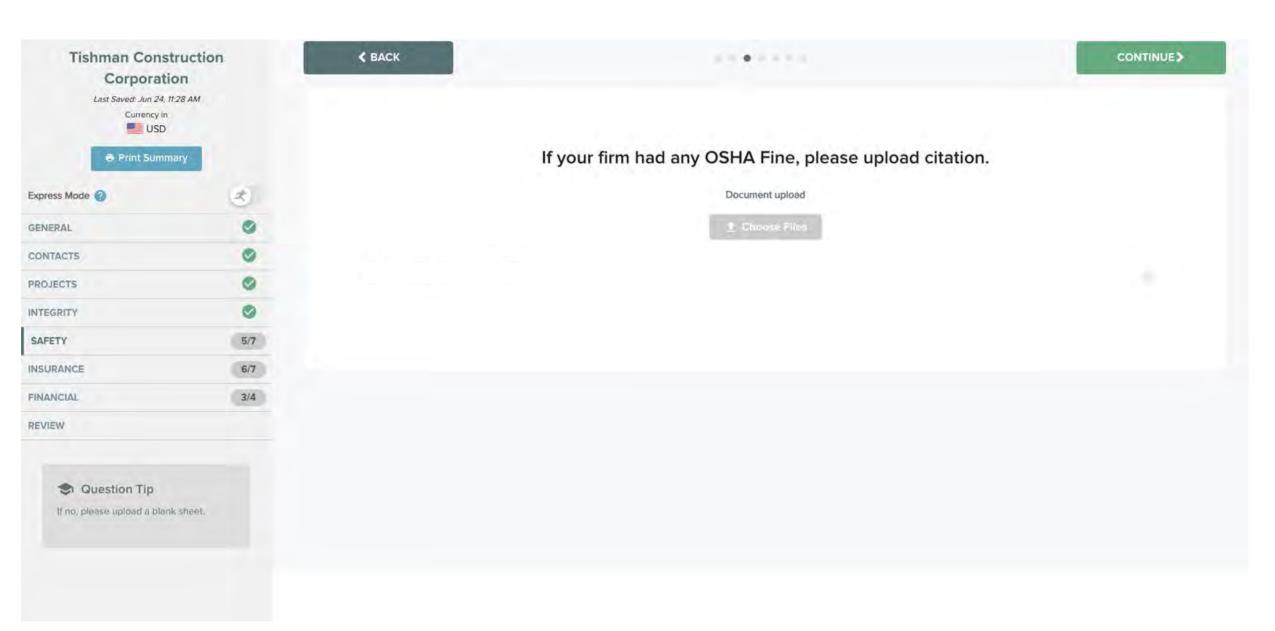


Safety



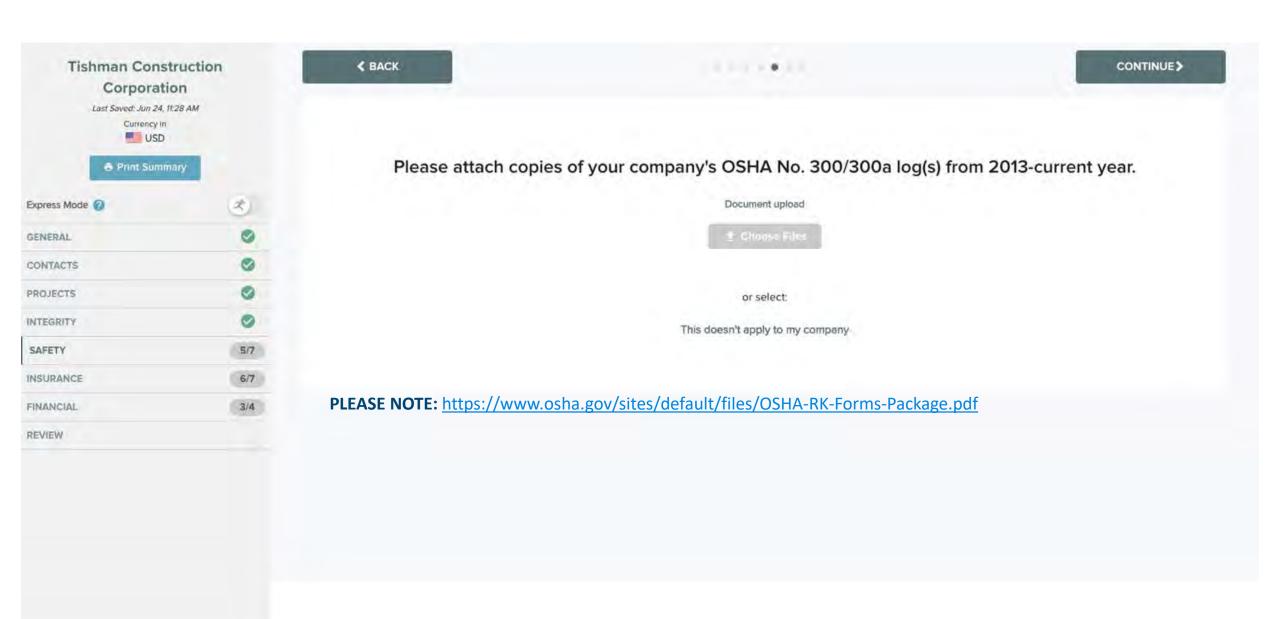
















OSHA's Form 300 (Rev. 04/2004)

Log of Work-Related Injuries and Illnesses

· Information about every work-related death and about every work-related injury or illness that involves loss of

consciousness, restricted work activity or job transfer, days away from work, or medical treatment beyond first aid.

Note: You can type input into this form and save it.

Because the forms in this recordkeeping package are "fillable/writable" PDF documents, you can type into the input form fields and then save your inputs using the free Adobe PDF Reader. In addition, the forms are programmed to auto-calculate as appropriate.

Attention: This form contains information relating to employee health and must be used in a manner that protects the confidentiality of employees to the extent possible while the information is being used for occupational safety and health purposes.

 Complete an Injury and Illness Incident Report (OSHA Form 301) or equivalent form for each injury or illness recorded on this form. If you're not sure whether a Year 20

Establishment name



U.S. Department of Labor Occupational Safety and Health Administration

Form approved OMB no. 1218-0176

 Significant work-related injuries and illnesses that are diagnosed by a physician or licensed health care professional. Work-related injuries and illnesses that meet any of the specific recording criteria listed in 29 CFR Part 1904.8 through 1904.12. 		case is recordable, call your local OSI Feel free to use two lines for a single c Complete the 5 steps for each case.	lines for a single case if you need to.			City	ty State					
Step 1. ld	dentify the person		Step 2. Des	scribe the case		Step 3	Classify	the case		Step 4.		Step 5.
(A) Case	(B)	(C) Job title	(D) Date of injury	(E) Where the event occurred	(F) Describe injury or illness, parts of body		ONLY ONE rious outcon	circle based or ne:	the		number of njured or ill	Select one column:
no.	Employee's name	(e.g., Welder)	or onset of illness (e.g., 2/10)		affected, and object/substance that directly injured or made person ill (e.g., Second degree burns on right forearm from acetylene torch)	Death (G)	Days away from work (H)	Job transfer or restriction	Other recordable cases	Away from work	On job transfer or restriction	(M) Spaces Surpassion
Reset			month / day			0	0	0	0	(K)	(L)	(1) (2) (3) (4) (5) (6)
Reset			month / day			0	0	0	0	days	days	000000
Reset	+	_	month / day			-0	0	0	0	days	days	000000
Reset			month / day			0	O	O	Ö	days	days	000000
Reset			month / day			0	0	0	0	days	days	000000
Reset	-		month / day			-0	0	0	0	days	days	000000
Reset			month / day			-0	0	0	0	days	days	000000
Reset			month / day			0	0	0	0	days	days	000000
instructions, search ar respond to the collect estimates or any other	en for this collection of information is ad gather the data needed, and complete ion of information unless it displays a aspects of this data collection, contaction tion Avenue, NW, Washington, DC 2	te and review the collection currently valid OMB contro ct: US Department of Labor,	of information. Persons I number. If you have ar OSHA Office of Statisti	are not required to by comments about these cal Analysis, Room	Id a Form Page Page totals Be sure to	transfer these to	O stals to the Su	O mmary page (Fo	O orm 300A) before	O you past it.	0_	0 0 0 0 0 0 0 0 0 0 0 0 0 0 0 0 0 0 0

OSHA's Form 300A (Rev. 04/2004)

Note: You can type input into this form and save it.

Because the forms in this recordkeeping package are "fillable/writable" PDF documents, you can type into the input form fields and then save your inputs using the free Adobe PDF Reader.





U.S. Department of Labor Occupational Safety and Health Administration

Form approved OMB no. 1218-0176

Summary of Work-Related Injuries and Illnesses

All establishments covered by Part 1904 must complete this Summary page, even if no work-related injuries or illnesses occurred during the year. Remember to review the Log to verify that the entries are complete and accurate before completing this summary.

Using the Log, count the individual entries you made for each category. Then write the totals below, making sure you've added the entries from every page of the Log. If you had no cases, write "0."

Employees, former employees, and their representatives have the right to review the OSHA Form 300 in its entirety. They also have limited access to the OSHA Form 301 or its equivalent. See 29 CFR Part 1904.35, in OSHA's recordkeeping rule, for further details on the access provisions for these forms.

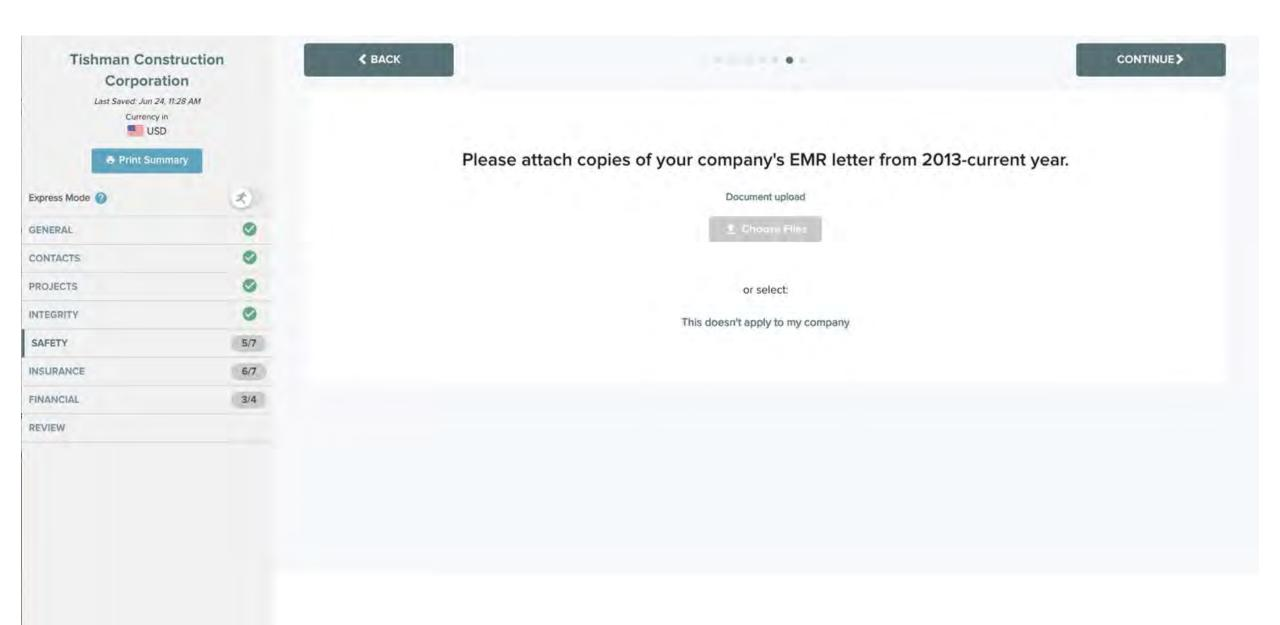
			Total number of	
deaths	Total number of cases with days away from work	s with days with job transfer or		
0	0	0	(J)	
(G)	(H)	(1)		
Number of Days				
Total number of days away from work		otal number of days of b transfer or restriction		
0		0		
(K)		(L)		
Injury and Illnes	s Types			
Total number of (M)	54)		12"	
(1) Injuries	0	(4) Poisonings	0	
(2) Skin disorders	0	(5) Hearing loss	0	
(3) Respiratory conditi	ions 0	(6) All other illnesses	0	

Post this Summary page from February 1 to April 30 of the year following the year covered by the form.

Public reporting burden for this collection of information is estimated to average 58 minutes per response, including time to review the instructions, search and gather the data needed, and complete and review the collection of information. Persons are not required to respond to the collection of information unless it displays a currently valid OMB control number. If you have any comments about these estimates or any other aspects of this data collection, contact: US Department of Labor, OSHA Office of Statistical Analysis, Room N-3644, 200 Constitution Avenue, NW, Washington, DC 20210. Do not send the completed forms to this office.

four establishment name		
	-	
Street		
City	State	Zip
Industry description	(e.g., Manufacture of motor	r truck trailers)
North American Ind	lustrial Classification (NAIC	CS), if known (e.g., 336212
		75 VET 5 TO 1
The second secon	ormation (If you don't have ext page to estimate.)	these figures, see the
Annual average nun	nher of employees	
Total hours worked	by all employees last year	-
Sign here		
Knowingly falsify	ying this document may	result in a fine.
I certify that I hav	e examined this documen	at and that to the best of
	entries are true, accurate	
Company executive		Title
ale a	Dat	te
Phone		







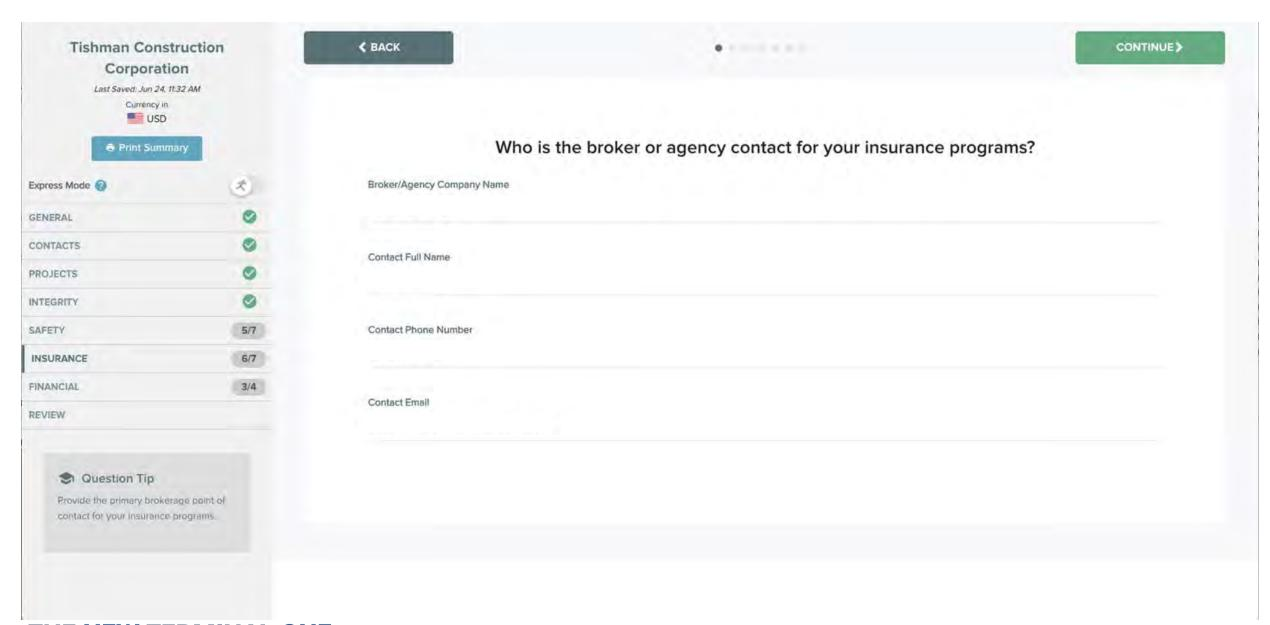


To Whom it May Cond	cern;:	-	
This is to certify that _		insures the abov	e referenced contractor under
policy# the most recent six (6)			erience Modification Rate (EMR) for ontractor, is as follows:
YEAR	EMR	YEAR	EMR
	1)	



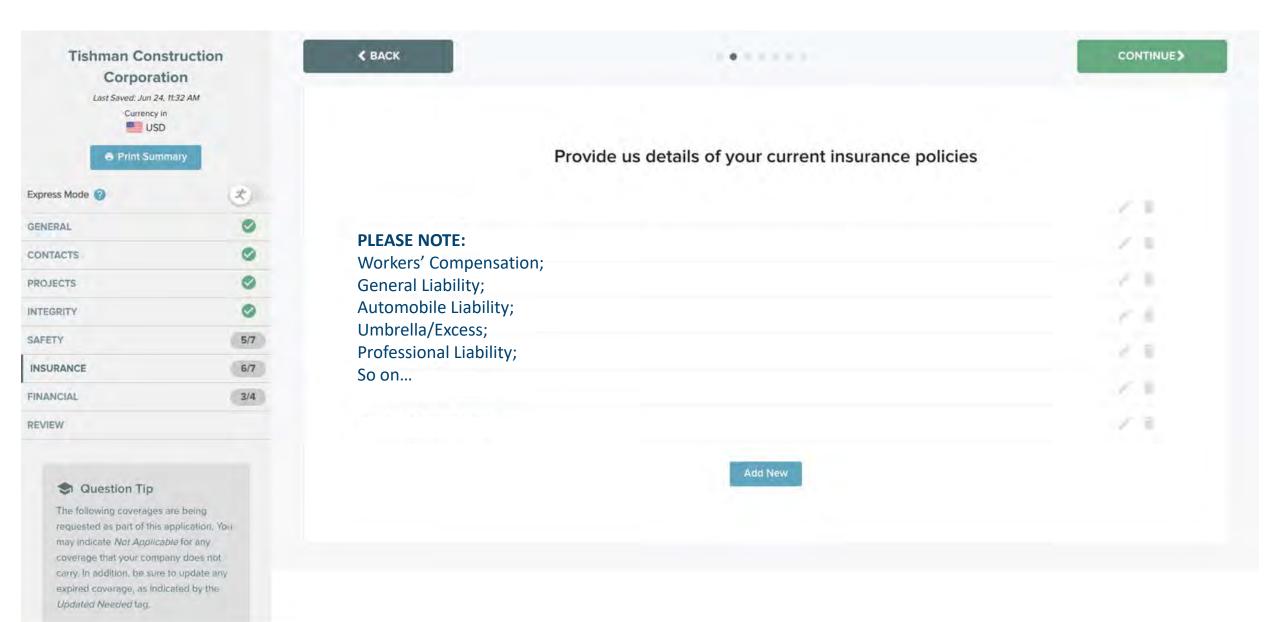


Insurance



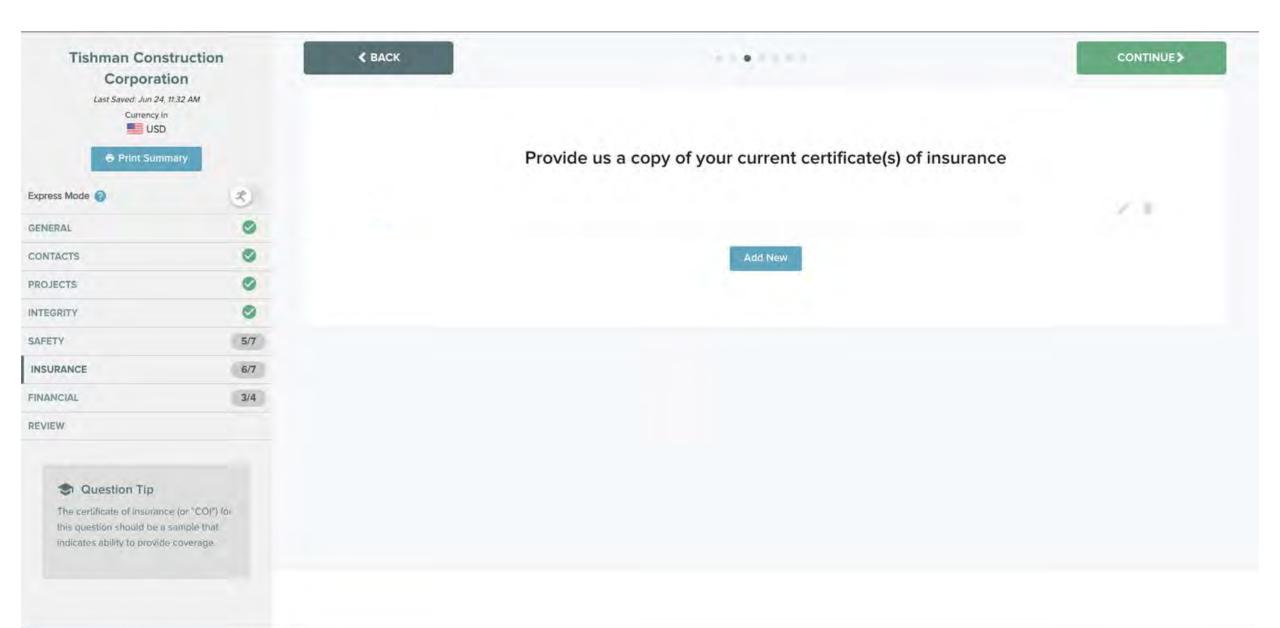
















	_		٦,	1
	-			_6
40		у,	Œ.	,
1		-51	_	

CERTIFICATE OF LIABILITY INSURANCE

DATE (MM/DD/YYYY)

THIS CERTIFICATE IS ISSUED AS A MATTER OF INFORMATION ONLY AND CONFERS NO RIGHTS UPON THE CERTIFICATE HOLDER. THIS CERTIFICATE DOES NOT AFFIRMATIVELY OR NEGATIVELY AMEND, EXTEND OR ALTER THE COVERAGE AFFORDED BY THE POLICIES BELOW. THIS CERTIFICATE OF INSURANCE DOES NOT CONSTITUTE A CONTRACT BETWEEN THE ISSUING INSURER(S), AUTHORIZED REPRESENTATIVE OR PRODUCER, AND THE CERTIFICATE HOLDER.

IMPORTANT: If the certificate holder is an ADDITIONAL INSURED, the policy(les) must have ADDITIONAL INSURED provisions or be endorsed. If SUBROGATION IS WAIVED, subject to the terms and conditions of the policy, certain policies may require an endorsement. A statement on

this certificate does not confer rights to the certificate holder	in lieu of such endorsement(s).				
PRODUCER	NAME Carol Dozier				
Scarbrough Medlin & Associates, Inc. 5700 Granite Pkwy. #500	PHONE (A/C. No. Ext): 214-423-3333	FAX (A/G, No): 214-4	n; 214-423-3350		
Plano TX 75024	ADDRESS: carol@scarbrough-medlin.com				
The state of the s	INSURER(S) AFFORDING COVE	RAGE	NAIC #		
	INSURER A : Utica Lloyds of Texas		10990		
INSURED	INSURER 8 : Republic Franklin Insurance Co	mpany	12475		
Total Office Solutions LLP, Move Solutions, Ltd. dba Move Solutions-Dallas, Ltd., Furniture	INSURER C : Service Lloyds	7. "	43389		
Solutions NOW, Ltd. dba Corporate Source, Ltd.	INSURER 0: Utica National Insurance Group)	25976		
Sojourner Properties, L.P.	INSURER E :				
1473 Terre Colony Ct.; Dallas TX 75212	INSURER F :				

CERTIFICATE NUMBER: 557630610 REVISION NUMBER: THIS IS TO CERTIFY THAT THE POLICIES OF INSURANCE LISTED BELOW HAVE BEEN ISSUED TO THE INSURED NAMED ABOVE FOR THE POLICY PERIOD INDICATED. NOTWITHSTANDING ANY REQUIREMENT, TERM OR CONDITION OF ANY CONTRACT OR OTHER DOCUMENT WITH RESPECT TO WHICH THIS CERTIFICATE MAY BE ISSUED OR MAY PERTAIN, THE INSURANCE AFFORDED BY THE POLICIES DESCRIBED HEREIN IS SUBJECT TO ALL THE TERMS, EXCLUSIONS AND CONDITIONS OF SUCH POLICIES, LIMITS SHOWN MAY HAVE BEEN REDUCED BY PAID CLAIMS.

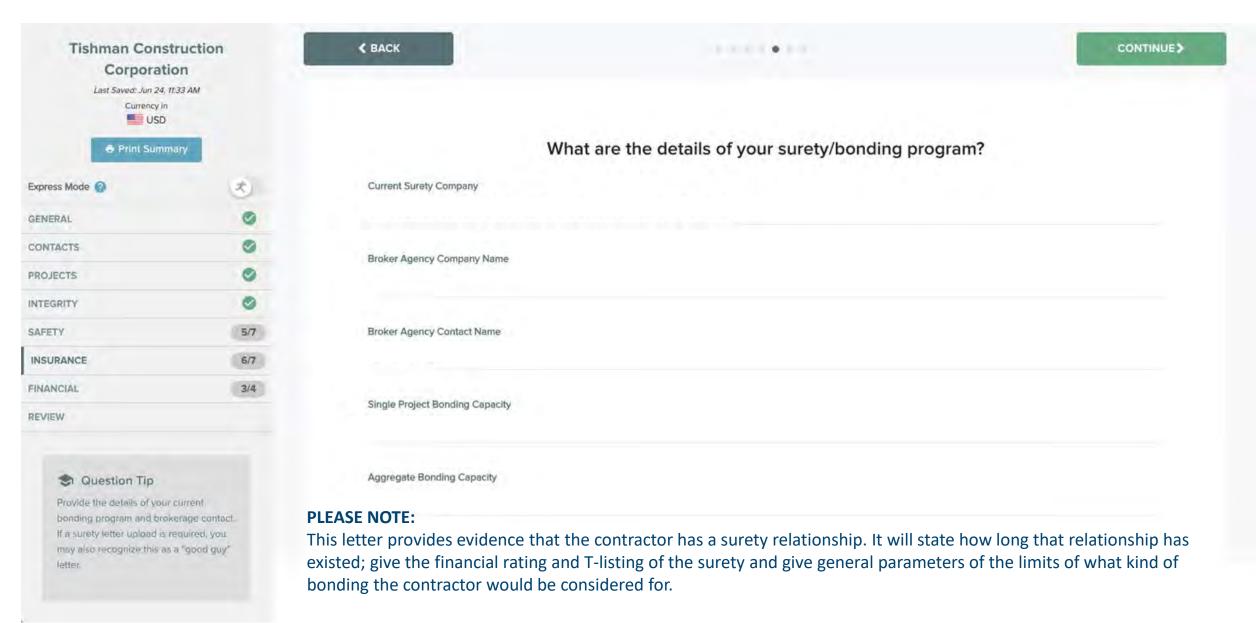
11/1/2021 11/1/2022 EACH OCCURRENCE \$1,000,000 DAMACE TO RENTED PROBLEM \$1,000,000 MED EXP (Any one person) \$5,000 PERSONAL \$ADV NAURY \$1,000,000 GENERAL AGGREGATE \$2,000,000
MED EXP (Any one parson) 3.5,000 PERSIGNAL S ADV INJURY \$1,000,000
PERSONAL & ADV NULRY \$ 1,000,000
GENERAL AGGREGATE \$ 2,000,000
PRODUCTS - COMPIOP AGO \$ 2,000,000
5
11/1/2021 11/1/2022 COMBINED SINGLE LIMIT \$1,000,000
BODILY INJURY (Per person) S
BODILY INJURY (Per addition!) &
PROPERTY DAMAGE (Per accident)
PrP-Basic 5.10,000
11/1/2021 11/1/2022 EACH OCCURRENCE \$5,000,000
ADGREGATE \$5,000,000
S S
11/1/2021 11/1/2022 X SEATUTE OTH-
EL EACH ACCIDENT \$1,000,000
E.L. DISEASE - EA EMPLOYEE \$ 1,000,000
E.L. DISEASE - POLICY LIMIT \$ 1,000,000

DESCRIPTION OF OPERATIONS / LOCATIONS / VEHICLES. (ACORD 191, Additional Remarks Schedule, may be ettached if more space in required by written contract is included on General Liability. Blanket Additional Insured with Ongoing & Completed Operations & Blanket Waiver of Subrogation as required by written contract is included on Auto Policy. Blanket Waiver of Subrogation as required by written contract is included on Auto Policy. Blanket Waiver of Subrogation as required by written contract is included on Auto Policy. as required by written contract is included on Workers Compensation. Blanket Primary & Non-Contributory as required by written contract is included on General

HCBeck, Ltd., and all limited partners, general partners and all affiliated companies, and shareholders, directors and officers of the foregoing entities are Included under the blanket as Additional Insured.

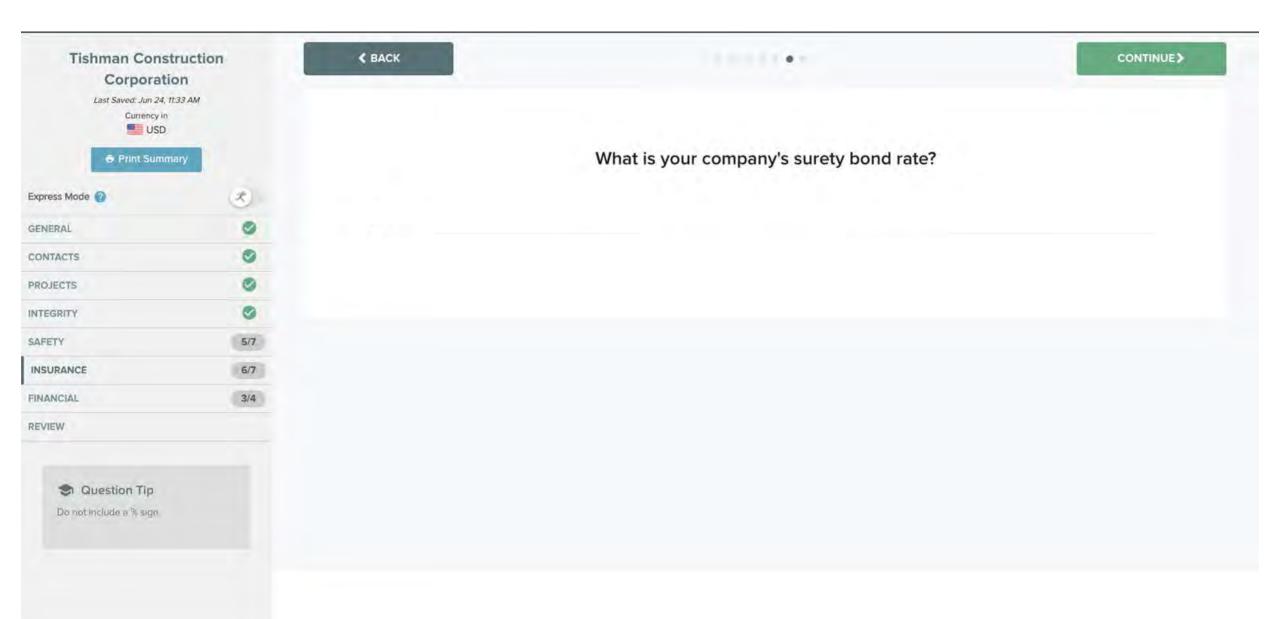
CERTIFICATE HOLDER	CANCELLATION		
HCBeck, Ltd. 1807 Ross Avenue	SHOULD ANY OF THE ABOVE DESCRIBED POLICIES BE CANCELLED BEFORE THE EXPIRATION DATE THEREOF, NOTICE WILL BE DELIVERED IN ACCORDANCE WITH THE POLICY PROVISIONS.		
Suite 500 Dallas TX 75201	AUTHORIZED REPORTED TOUF		

© 1988-2015 ACORD CORPORATION. All rights reserved.



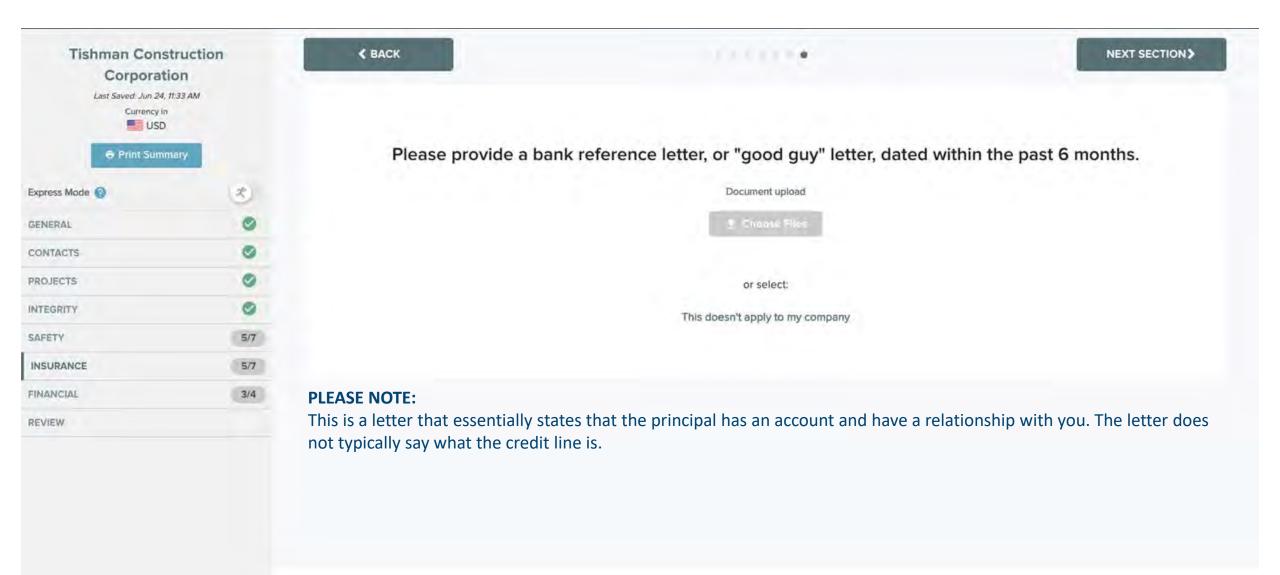








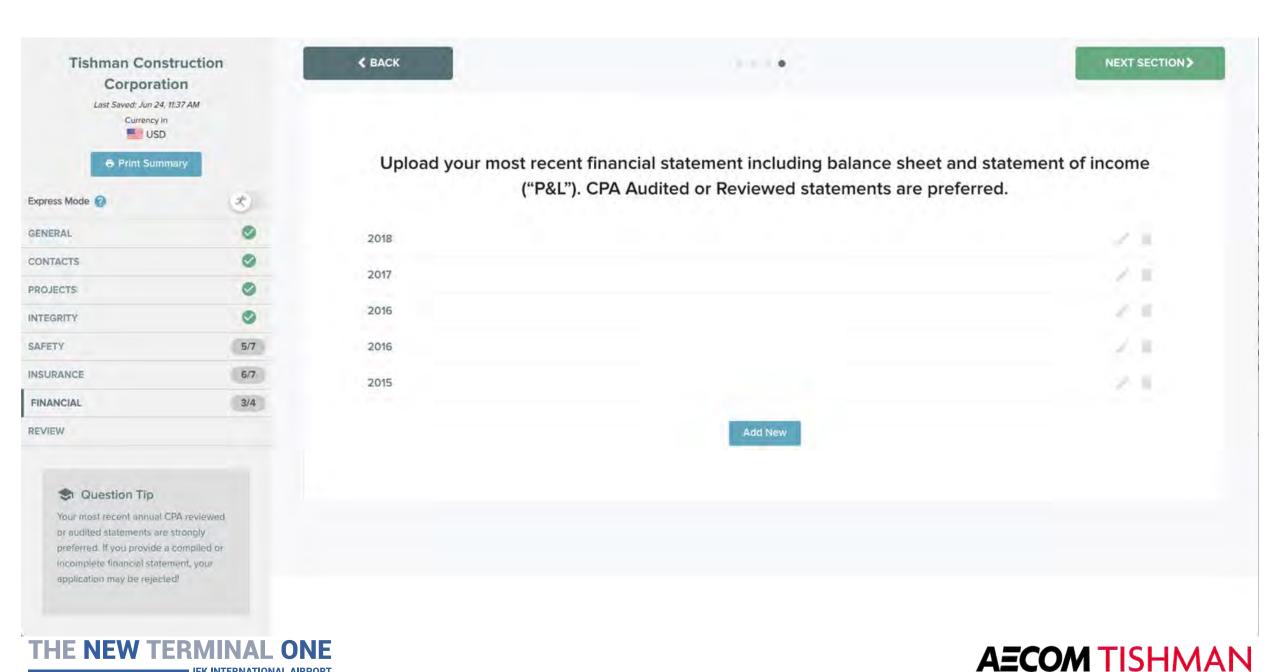






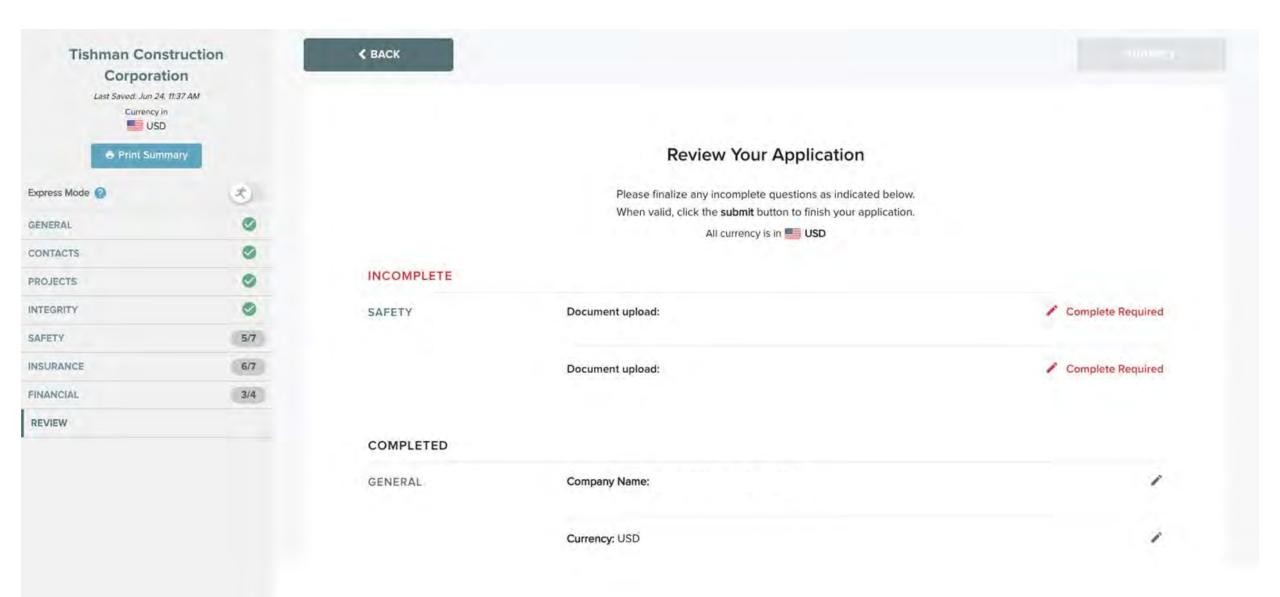


Financial



JFK INTERNATIONAL AIRPORT

Review









Stay Connected

Office Hours

- Visit us at https://www.anewjfk.com/projects/the-new-terminal-one/
- Register for 1-on-1 Meetings:
 - o Virtual: Daily from 9:00am to 5:00pm
 - In-Person at JFKR Community Information Center:
 Wednesdays from 12:00pm to 5:00pm

2023 Upcoming Sessions and Events

- NY Women's Chamber of Commerce ContractHER-NY Procurement Event January 11
- NTO-Rockaway Development Revitalization Corp Workforce Learning Day January 18
- M/W/LBE, SDVOB Information Session, February 14
- Meet the Primes Event, February 23
- M/W/LBE, SDVOB Information Session, March 14
- Meet the Primes Event, March 30



